## WM 98400 SX





- Normal
- Heavy Duty
- Whites
- Pet Hair Cleansing
- Perm Press
- Jogging Wear
- Jeans
- Spin & Drain





## **KEY FEATURES & BENEFITS**

- Hyper efficient technology exceeding Energy Star<sup>®</sup> guidelines by using %25 less energy\*
- Fits up to 16 bath towels, 2,5 cu-ft volume in compact foot print
- Optima<sup>™</sup> Inverter motor technology provides quiet, efficient and durable performance
- · Pet Hair cleansing cycle
- Quick Wash 35' for lightly soiled items
- Woolmark Apparel Care certified wool cycle
- Internal heater provides extra sanitation for garments
- Tub Sanitize cycle keeps the washer fresh for cleaner clothes

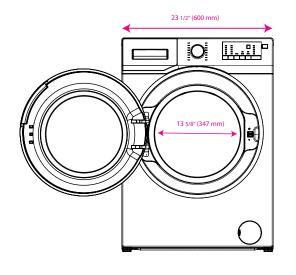
Capacity	cu ft.	2,5
Washing load capacity	kg	10,1
	lb	22,3
Style		Front-loading
Variable spin speed	Extra high (1400 rpm), high, med, low, off	
Automatic temperature control		Extra hot, hot, warr
Control		Digital display w/ dial knob
Delay time		0-24h
Remaining time indicator		~
Silence level (washing)	dBA	52
Silence level (spinning)	dBA	76
Drum material		Stainless steel
Dispenser		"Detergent (liquid/ powder)
		Bleach
		Fabric softener"
CYCLES		
Number of wash cycles		16
Normal / Regular cotton		~
Permanent press		~
Hand wash		
naliu wasii		~
Quick wash 35'		✓ ✓
		✓ ✓
Quick wash 35'		· · · · · · · · · · · · · · · · · · ·
Quick wash 35' Delicates		· · · · · · · · · · · · · · · · · · ·
Quick wash 35' Delicates Wool		· · · · · · · · · · · · · · · · · · ·
Quick wash 35' Delicates Wool Drain & spin		· · · · · · · · · · · · · · · · · · ·
Quick wash 35' Delicates Wool Drain & spin Bedding		<ul><li></li><li></li><li></li><li></li><li></li><li></li><li></li><li></li><li></li><li></li><!--</td--></ul>
Quick wash 35' Delicates Wool Drain & spin Bedding Jogging wear		
Quick wash 35' Delicates Wool Drain & spin Bedding Jogging wear Jeans		· · · · · · · · · · · · · · · · · · ·
Quick wash 35' Delicates Wool Drain & spin Bedding Jogging wear Jeans Pet hair cleansing		

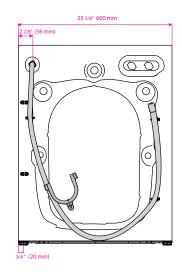
CONVENIENCE FEATURES		
Heavy Soil		<b>✓</b>
Super Wash		-
Soak		<b>✓</b>
Extra Rinse		<b>✓</b>
Anti Wrinkle		-
Child lock		<b>✓</b>
Automatic water adjustment system		<b>✓</b>
Automatic detergent dispensing system		~
Unbalance detection system		<b>✓</b>
Euro wash system with internal water heater		~
Optima™ Inverter Technology		<b>✓</b>
Program follower		<b>✓</b>
Adjustable leveling legs		4
MATERIALS AND FINISHES		
Cabinet		White
Door rim		Chrome
Cycle selector knob		Chrome
DIMENSIONS		
Product dimensions (HxWxD)	in	33 1/8 x 23 5/8 x 24 5/8
(	cm	84 x 60 x 62,5
Packed dimensions (HxWxD) i	n	35 x 25 5/8 x 26
(	cm	89 x 66,5 x 66
Product weight	kg	84
	ıbs	185
Packed weight	¢g	87
ı	bs	192
TECHNICAL FEATURES		
Voltage / Frequency		208-240V / 60Hz
Rated current amps		15
Rated current amps STANDARDS		15
		15
STANDARDS		
STANDARDS  Energy Star® qualified		<b>✓</b>

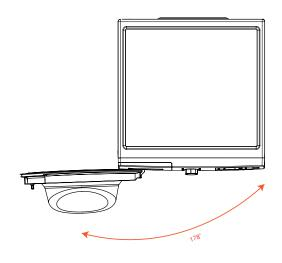


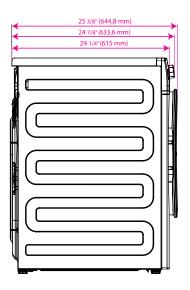


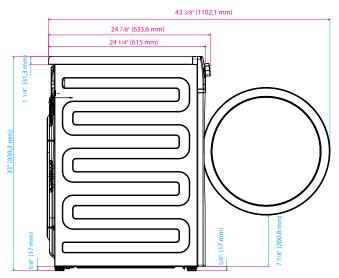
## WM 98400 SX

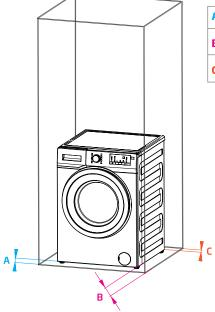






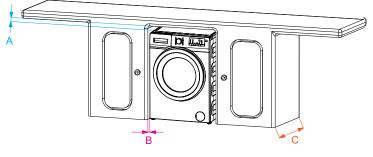






A	Тор	1/2 in. (13 mm)
В	Both sides	1/2 in. (13 mm)
C	Rear	1/2 in. (13 mm)







seit 1883