BCK330050M 24" Built-in Multi-function Oven



24" Built-in Multi-function Oven





PERFECT COOKING EVERY TIME

Every meal should be an experience. TrueFan Convection distributes heat evenly throughout the oven ensuring perfect cooking temperatures.



MASTER THE WAY YOU COOK

8 different cooking functions allow you master the finer art of cooking. Everything from making bread and pastries to your holiday dinners.

OVEN FEATURES

- 71 Litre usable oven capacity
- 8 cooking functions
- Control knobs
- Anti-fingerprint stainless steel
- ISOFRONT® triple glazed glass door
- Inclined FloodLight™ focuses 100% on the food
- Fan controlled defrosting
- Base heat finishing
- Conversion chart on inner door
- Cooling fan

TECHNICAL SPECS

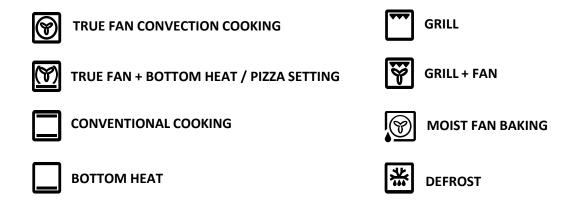
- Heat activated catalytic liners for continuous clean
- 3500 Watts, 240v, 20AMPS, 60Hz
- Temperature range: 100°F 530°F

OVEN ACCESSORIES

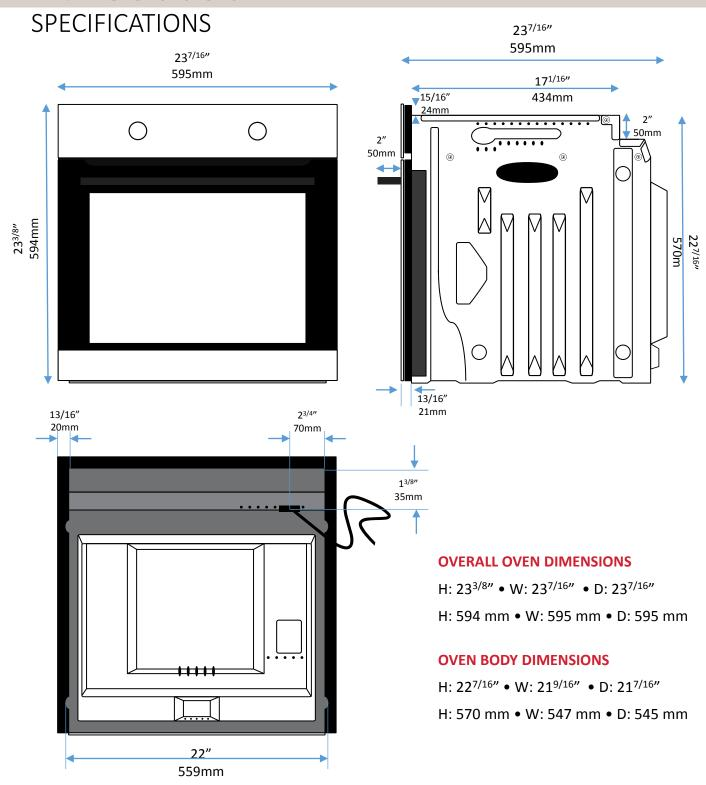
- Wire shelf
- Combi bake/roast pan



PROGRAMS









DIMENSIONS + CUT-OUTS

OVEN DIMENSIONS (BODY)

- H: 22^{7/16}" W: 21^{9/16}" D: 21^{7/16}"
- H: 570 mm W: 547 mm D: 545 mm

CUT-OUT DIMENSIONS

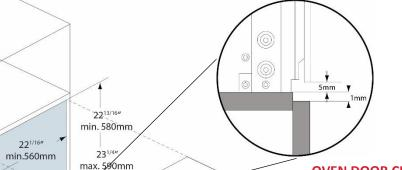
- H: min. 22^{13/16}" x W: min.22^{1/16}" x D: 23^{5/8}"
- H: min. 580mm x W: min.560mm x D: 600mm 31" sq.

ELECTRICAL REQUIREMENTS

208/230 Volt, 60Hz, 20 AMP, 3500W

IMPORTANT

- AEG ovens are supplied with a 5' long electrical cable and must be hard wired to the electrical
- AEG ovens use the following wires: **RED & BLACK: Live Wires GREEN: Ground** The Neutral (WHITE) wire is not required for the electrical installation.



OVEN DOOR CLEARANCE

A minimum of 1mm of clearance space is needed above the cabinet or appliance below to allow the oven door to open

FALSE BACKS

Install false backs for storage spaces. This will prevent contents from falling through the vent space. In addition, warm air will not interfere with your stored contents



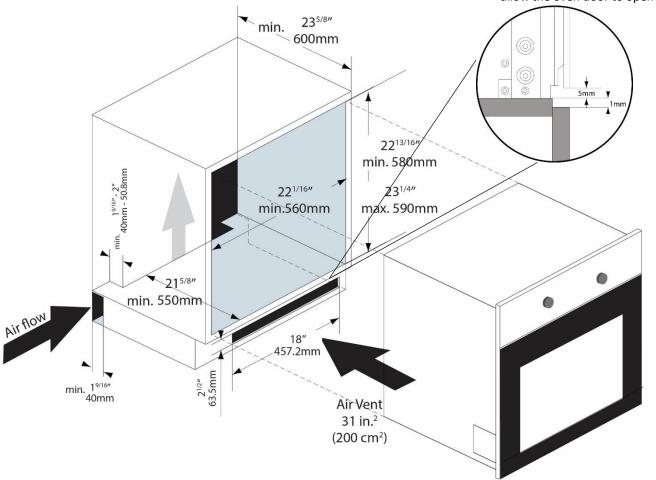
DIMENSIONS + CUT-OUTS

AIR FLOW REQUIREMENTS

- If the oven is being placed under the counter, there must be a minimum gap of 19/16" (4cm) cut out of the shelf behind the oven to allow air to flow freely.
- If sufficient air flow is not provided, the life of the appliance will be shortened.
- Cut-out in the toe kick is optional and recommended.
- Bottom vent grill (7427640) available.

OVEN DOOR CLEARANCE

• A minimum of 1mm of clearance space is needed above the cabinet or appliance below to allow the oven door to open





AEG Appliances are designed and manufactured to the highest standards. Each appliance is covered by a comprehensive 2-year parts and labour warranty.

Refer to product warranty policy for complete terms and conditions.

FOR PARTS AND SERVICE

Euro-Parts & Service
39822 Belgrave Road, Belgrave, ON. NOG 1E0
1 800 678 8352 (Canada) • 1 800 561 4614 (U.S.)

www.euro-parts.ca • parts@euro-parts.ca • service@euro-parts.ca

AEG appliances are imported and distributed in North America by

Euro-Line Appliances Inc. For more information, please visit one of our showrooms or

www.euro-line-appliances.com www.elawest.com

EURO-LINE APPLIANCES INC.

871 Cranberry Court
Oakville, ON L6L 6J7 Canada
905 829 3980
1 800 421 6332
marketing@euro-line-appliances.com

EURO-LINE APPLIANCES WEST INC.

101-1014 Homer Street Vancouver, BC V6B 2W9 Canada 604 235 3980 1 855 ELA WEST (352 9378) info@elawest.com





